SC12MLX MBP Compressor R404A/R507 115V 60Hz

Danfoss

R404A R507

104L

1606

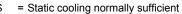
SECOP SC12MLX 115V-60Hz 1PH CNUS THERMALLY PROTECTED Approval mark

General

Code number	104L1606
Approvals	UL984
Compressors on pallet	60

Application

Application	MBP				
Frequency	Hz	50	60		
Evaporating temperature	°F	_	-10 to 45		
Voltage range	V	_	95 - 135		
Max. condensing temperature continuous (short)	°F	_	131 (140)		
Max. winding temperature continuous (short)	°F	_	257 (275)		



SC12MLX

O = Oil cooling

Application

Lilac stripe

Approvals

Barcode on white background

Green background

Country of origin or manufacturer

= Fan cooling 1.5 m/s (compressor compartment temperature equal to ambient temperature)

F₂ = Fan cooling 3.0 m/s necessary

SG = Suction gas cooling normally sufficent

- = not applicable in this area

Cooling requirements

Frequency	Hz		50			60	
Application		LBP	MBP	HBP	LBP	MBP	НВР
90°F		_	_	_	_	F ₂	_
100°F		_	_	_	_	F ₂	_
110°F		_	_	_	_	F ₂	_
Remarks on application:					•		

Motor

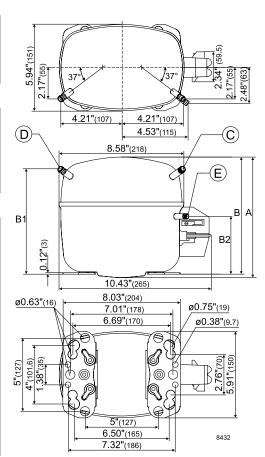
Motor type	C	SIR	
LRA (rated after 4 sec. UL984), HST LST	Α	53.0	_
Cut in Current, HST LST	Α	53.0	_
Resistance, main start winding (77°F)	Ω	0.7	2.9

Design

Displacement	cu.in	0.78
Oil quantity (type)	fl.oz.	20.3 (polyolester)
Maximum refrigerant charge	OZ.	45.5
Free gas volume in compressor	fl.oz.	49.4
Weight without electrical equipment	lbs.	30.2

Dimensions

Height	inch	A 8.62
		B 8.39
		B1 7.60
		B2 4.33
Suction connector	location, I.D. in. angle	C 0.320-0.327 37°
	material comment	Cu-plated steel Al cap
Process connector	location, I.D. in. angle	D 0.252-0.259 37°
	material comment	Cu-plated steel Al cap
Discharge connector	location, I.D. in. angle	E 0.252-0.259 37°
	material comment	Cu-plated steel Al cap
Oil cooler connector	location, I.D. in. angle	F –
	material comment	_
Remarks:		



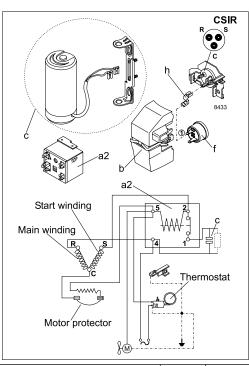
ASHRAE MBP

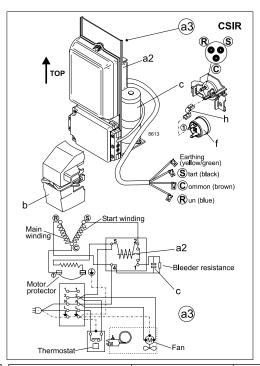
115V, 60Hz, fan cooling F₂

Evap. temp. in °F	-49	-40	-30	-20	-13	-10	0	10	14	20	30	40	41	45	50	59	68
Capacity in BTU/h						1987	2640	3435	3797	4391	5527	6865	7011	7616			
Power cons. in W						581	676	770	808	865	960	1058	1067	1107			
Current cons. in A						7.93	8.50	9.13	9.40	9.83	10.58	11.39	11.48	11.82			
EER in BTU/Wh						3.42	3.90	4.46	4.70	5.08	5.76	6.49	6.57	6.88			

EN 12900 Household (CECOMAF)* 115V, 60Hz, fan cooling F₂

Evap. temp. in °F	-49	-40	-30	-20	-13	-10	0	10	14	20	30	40	41	45	50	59	68
Capacity in W						668	780	978	1211	1387	1484	1799	2160	2335			
Power cons. in W						590	633	698	765	810	834	906	982	1017			
Current cons. in A						7.94	8.19	8.62	9.09	9.43	9.62	10.19	10.81	11.10			
COP in W/W						1.13	1.23	1.40	1.58	1.71	1.78	1.99	2.20	2.30			





Accessories for	SC12MLX	Figure	Code number				
Starting device assemble							
CSR	23.6 in. cable length	-2	_				
CSIR	23.6 in. cable length	a3	117-7053				
Starting device component	ents						
Starting relay	1/4 in. spade connect.	a2	117-7441				
Start. capacitor 410 µF	1/4 in. spade connect.	С	117U5042				
Run capacitor 23.5 µF	1/4 in. spade connect.	е	_				
Cover		b	117U1021 *)				
Protector		f	117U3212 *)				
Protector holder		h	117U0439 *)				
*) Remarks: Cover, protector, protector holder parts of compressor							

Test conditions	ASHRAE MBP	EN 12900/CECOMAF*
Condensing temp.	130°F	113°F
Ambient temperature	95°F	90°F
Suction gas temp.	95°F	90°F
Liquid temperature	115°F	no subcooling

Mounting accessories		Code number
Bolt joint for one comp.	Ø: 5/8 in.	118-1917
Bolt joint in quantities	Ø: 5/8 in.	118-1918
Snap-on in quantities	Ø: 5/8 in.	118-1919

Danfoss can accept no responsibility for possible errors in catalogues, brochures and other printed material. Danfoss reserves the right to alter its products without notice. This also applies to products already on order provided that such alterations can be made without subsequential changes being necessary in specifications already agreed.

All trademarks in this material are property of the respective companies. Danfoss and the Danfoss logotype are trademarks of Danfoss A/S. All rights reserved.