SECOP

HVY67AT

High Energy-optimized Compressor R600a 220-240V 50Hz

General

Code number	102A4905
Approvals	EN 60335-2-34 with Annex AA
Compressors on pallet	125

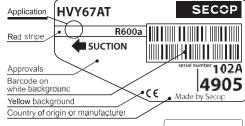
Application

Application		LE	3P
Frequency	Hz	50	60
Evaporating temperature	°C	-35 to -10	_
Voltage range	V	198 - 254	_
Max. condensing temperature continuous (short)	°C	60 (70)	_
Max. winding temperature continuous (short)	°C	125 (135)	_

Cooling requirements

Frequency	Hz		50			60	
Application		LBP	MBP	HBP	LBP	MBP	НВР
32°C		S	-	_	-	_	_
38°C		S	_	_	_	_	_
43°C		S	_	_	-	_	_

Remarks on application:





S = Static cooling normally sufficient

= Oil cooling

F₁ = Fan cooling 1.5 m/s (compressor compartment temperature equal to ambient temperature)

F₂ = Fan cooling 3.0 m/s necessary

SG = Suction gas cooling normally sufficent

= not applicable in this area

Motor

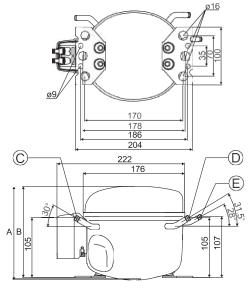
	RSIR/	RSCR
Α	_	2.9
Α	-	6.4
Ω	28.3	25.1
	A Α Ω	A – A –

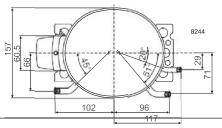
Design

Displacement	cm ³	6.49
Oil quantity (type)	cm ³	180 (mineral)
Maximum refrigerant charge	g	150
Free gas volume in compressor	cm ³	1690
Weight without electrical equipment	kg	6.8

Dimensions

Dimensions		
Height	mm	A 163
		B 159
		B1 –
		B2 –
Suction connector	location/I.D. mm angle	C 6.2 30°
	material comment	Copper Rubber plug
Process connector	location/I.D. mm angle	D 6.2 31.5°
	material comment	Copper Rubber plug
Discharge connector	location/I.D. mm angle	E 5.0 28°
	material comment	Copper Rubber plug
Oil cooler connector	location/I.D. mm angle	F –
	material comment	_
Connector tolerance	I.D. mm	±0.09, on 5.0 +0.12/+0.20
Remarks:		





EN 12900 Household (CECOMAF)	220V, 50Hz, 2 W PTC consumption incl., static cooling
------------------------------	---

	•		,						,								
Evap. temp in °C	-45	-40	-35	-30	-25	-23.3	-20	-15	-10	-6.7	-5	0	5	7.2	10	15	20
Capacity in W			45.9	62.1	82.0	89.7	106	135	170								
Power cons. in W			56.5	65.6	74.5	77.5	83.6	93.2	104								
Current cons. in A			0.48	0.51	0.55	0.56	0.58	0.62	0.66								
COP in W/W			0.81	0.95	1.10	1.16	1.27	1.45	1.63								

EN 12900 Household (CECOMAF)	220V, 50Hz, RC 4μF, 2 W PTC consumption incl., static cooling
------------------------------	---

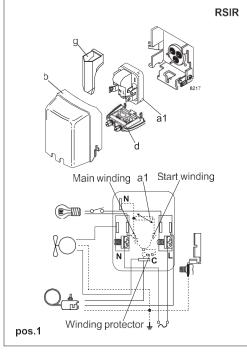
Evap. temp in °C	-45	-40	-35	-30	-25	-23.3	-20	-15	-10	-6.7	-5	0	5	7.2	10	15	20
Capacity in W			45.9	62.1	82.0	89.7	106	135	170								
Power cons. in W			55.6	63.9	72.0	74.8	80.4	89.2	98.9								
Current cons. in A			0.30	0.33	0.36	0.37	0.39	0.43	0.46								
COP in W/W			0.82	0.97	1.14	1.20	1.32	1.52	1.71								

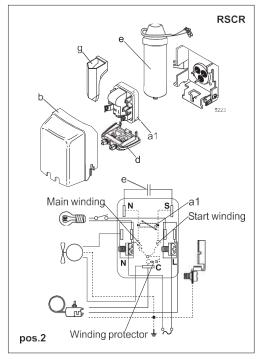
ASHRAE LBP 220V, 50Hz, 2 W PTC consumption incl., static cooling

Evap. temp in °C	-45	-40	-35	-30	-25	-23.3	-20	-15	-10	-6.7	-5	0	5	7.2	10	15	20
Capacity in W			56.1	75.9	100	110	130	165	207								
Power cons. in W			56.6	65.6	74.3	77.3	83.3	92.9	103								
Current cons. in A			0.48	0.51	0.55	0.56	0.58	0.62	0.66								
COP in W/W			0.99	1.16	1.35	1.42	1.56	1.78	2.00								

ASHRAE LBP 220V, 50Hz, RC 4µF, 2 W PTC consumption incl., static cooling

Evap. temp in °C	-45	-40	-35	-30	-25	-23.3	-20	-15	-10	-6.7	-5	0	5	7.2	10	15	20
Capacity in W			56.1	75.9	100	110	130	165	207								
Power cons. in W			55.8	63.9	71.9	74.6	80.1	88.8	98.5								
Current cons. in A			0.30	0.33	0.36	0.37	0.39	0.43	0.46								
COP in W/W			1.01	1.19	1.39	1.47	1.62	1.86	2.10								





Accessories for	HVY67AT	Figure	Code number
PTC starting device	6.3 mm spade connectors	a1	103N0011
	4.8 mm spade connectors	(pos.1)	103N0018
PTC starting device	6.3 mm spade connectors		103N0016
	4.8 mm spade connectors	a1 (pos.2)	103N0021
ePTC starting device	4.8 mm spade connectors	(рос.2)	103N0050
Cover		b	103N2010
Cord relief		d	103N1010
Run capacitor 4 µF	6.3 mm spade connectors		117-7117
(optional)	4.8 mm spade connectors	е	117-7119
Protection screen for PT	C	g	103N0476

Test conditions	EN 12900/ CECOMAF	ASHRAE
Condensing temperature	55°C	54.4°C
Ambient temperature	32°C	32°C
Suction gas temperature	32°C	32°C
Liquid temperature	no subcooling	32°C

Mounting accessories	Code number	
Bolt joint for one comp.	Ø: 16 mm	118-1917
Bolt joint in quantities	Ø: 16 mm	118-1918
Snap-on in quantities	Ø: 16 mm	118-1919

Secop can accept no responsibility for possible errors in catalogues, brochures and other printed material. Secop reserves the right to alter its products without notice. This also applies to products already on order provided that such alterations can be made without subsequential changes being necessary in specifications already agreed. All trademarks in this material are property of the respective companies. Secop and the Secop logotype are trademarks of Secop GmbH. All rights reserved. www.secop.com